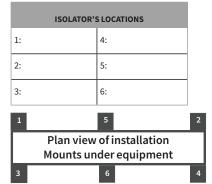
ISOTECH INDUSTRIES

SPECIFICATIONS - RUBBER-IN-SHEAR DOUBLE

DEFLECTION FLOOR MOUNT									
Model	Rated Load		Rated Deflection		Approx. WT.				
	lb.	KN	in	mm	lb.	Kg			
IDDR-A-RED	30 to 200	0.134 to 0.890	0.5	12.7	2.5	1.14			
IDDR-A-BLUE	210 to 320	0.896 to 1.424	0.5	12.7	2.5	1.14			
IDDR-A-BLACK	350 to 500	1.558 to 2.226	0.5	12.7	2.5	1.14			
IDDR-A-GREEN	550 to 700	2.448 to 3.114	0.5	12.7	2.5	1.14			
IDDR-A-YELLOW	750 to 1000	3.338 to 4.450	0.5	12.7	2.5	1.14			

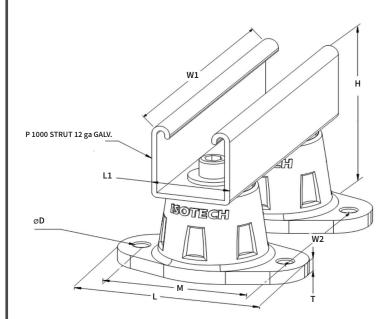




Notes:

Bottom Surface and top surfaces are ribbed to enhance isolation efficiency

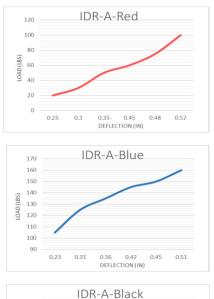
· IDDR-A isolators include steel inserts embedded in neoprene for the full top and base areas

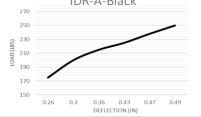


Ribber In-Shear Double Deflection Flour Mount Type DD

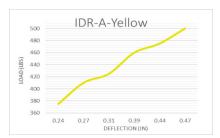
File No. : ISOCS-IDDR- A

Date: 09/15/15









PROJECT INFORMATION	EQUIPMENT INFOR	EQUIPMENT INFORMATION			
Customer:	Туре:		Canada location		
Project:	Qty Required:		35 Silton Road 7700 Irvine Centre Drive Woodbridge ON Suite 800		VISC
Drawing No:	Operating Weight:		L4L 7Z8 CANADA T: 905-856-5001	Irvine, CA, 92618 U.S.A T: 949-788-2930	MEMBER
Notes:			www.isotechindus	tries.com	

COPYRIGHT: UNLESS OTHERWISE AGREED OR STATED IN WRITING, ALL INFORMATION AND DESIGNS DISPLAYED WITHIN ARE ALL THE PROPERTY OF ISOTECH INDUSTRY INC. AND MAY NOT BE DUPLICATED OR DISTRIBUTED OUTSIDE OF ISOTECH INDUSTRIES INC. WITH THE EXCEPTION OF AUTHORIZED PERSONS WITH LEGITIMATE NEED TO KNOW WHO BY THE USE OF THIS RECOGNIZE ISOTECH INDUSTRIES INC. OWNERSHIP AND WILL COMPLY TO MAINTAIN THIS INFORMATION AND DESIGN IN STRICT CONFIDENCE.